December 2024

Inception	15 June 2015
Min. initial investment (direct)	£20,000
Min. initial investment (platform)	£1,000
Rebalancing strategy (min.)	Quarterly
Currency	£ GBP
Annual yield (current)	2.65%
Annualised volatility	7.93%
Annualised 3-vear volatility data as at	31.12.24

#### Charges

Annual management charge (direct)0.75%Annual management charge (platform)\*0.30%Ongoing charges figure0.40%

\*Not including platform fees.

## Investment objective

To build capital in real (inflation-adjusted) terms over the medium to longer term. Investors should expect reasonable correlation to stock market behaviour and rewards, including quite sharp fluctuations in values, but also some protection in times of market weakness.

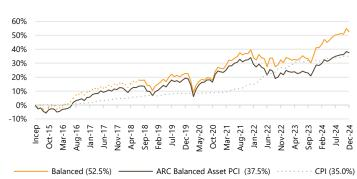
## **Risk profile**

The strategy is managed with a maximum target of 60% equity market exposure and is categorised as a Bordier Risk Profile 3 and Defaqto Risk Rating 5 (Balanced).



## Performance

#### Inception performance



#### Cumulative performance

	1yr	3yr	5yr	10yr <sup>*</sup>
Balanced (60% eq.)	8.0%	9.3%	24.4%	-
ARC Balanced Asset PCI (30-70% eq.)	6.8%	2.7%	15.3%	-
CPI	2.2%	17.4%	24.5%	-

# About the Hybrid Passive Managed Service

Our Hybrid Passive Managed Service consists of five actively managed investment strategies, ranging from Defensive to Adventurous, that provide lower cost access to our discretionary fund management capabilities through the combination of active and passive collective investments. Each strategy has a different level of risk and potential return, with risk categorised by equity market exposure that increases in increments of 20% for each strategy. The service provides a solution that, when cost considerations are paramount, does not compromise on quality.

bordier | <sup>1844</sup>

### Investment update

2024 proved to be a good year for equities with all major developed markets ending the year in positive territory. This was despite a slight sell-off in markets at the end of December due to the US Federal Reserve projecting fewer interest rates cuts in 2025 owing to persistent sticky inflation. The US market led the way, part driven by the continued outperformance of some of the 'giant tech' companies. In contrast to the US, economic data in the eurozone has weakened over the year while political chaos in both Germany and France have added a layer of uncertainty in the region. This did not prevent eurozone markets rising in 2024, and we still believe that some measured exposure is appropriate. To an extent, the same can be said of the UK market where sentiment remains fragile, but valuations look similarly attractive. Markets do have some concerns about the economic outlook on the back of some weak data that suggests that the UK's economy remains on the brink of recession. The Japanese market performed well in 2024 with sentiment bolstered by a modest uptick in inflation, a positive given the deflationary slump Japan has experienced. Concerns around the potential impact of US tariffs, and a potentially stronger US dollar, have weighed on Asian markets since the US election result however a good return was still produced over the year. Returns from fixed interest markets were muted overall in 2024 although we saw the highest level of rate cuts since 2009. A backdrop of generally resilient global economic growth, moderating global inflation and reductions in interest rates should continue to be supportive for a wide range of asset classes moving into 2025, therefore the strategy remains at the top end of its allowable equity range. Having reviewed the likely headwinds and tailwinds of a second Trump US presidency, we increased our exposure to smaller US companies in December at the expense of the sustainable/renewable energy exposure held within our thematic allocation. Elsewhere in the strategy, we remain positive on the outlook for fixed interest as the twin tailwinds of lower interest rates and low default rates in the corporate sector should push bond yields lower over 2025. Allocating to some low volatility absolute return funds should continue to play a valuable role during periods of market weakness.

#### Annualised performance

	1yr	Зуr	5yr	10yr*
Balanced (60% eq.)	8.0%	3.0%	4.5%	-
ARC Balanced Asset PCI (30-70% eq.)	6.8%	0.9%	2.9%	-
CPI	2.2%	5.5%	4.5%	-

#### Discrete performance

	2024	2023	2022	2021	2020	2019
Balanced (60% eq.)	8.0%	8.4%	-6.6%	9.8%	3.6%	11.1%
ARC Balanced Asset PCI (30-70% eq.)	6.8%	5.8%	-9.1%	7.6%	4.3%	11.7%
CPI	2.2%	3.9%	10.5%	5.4%	0.7%	1.3%

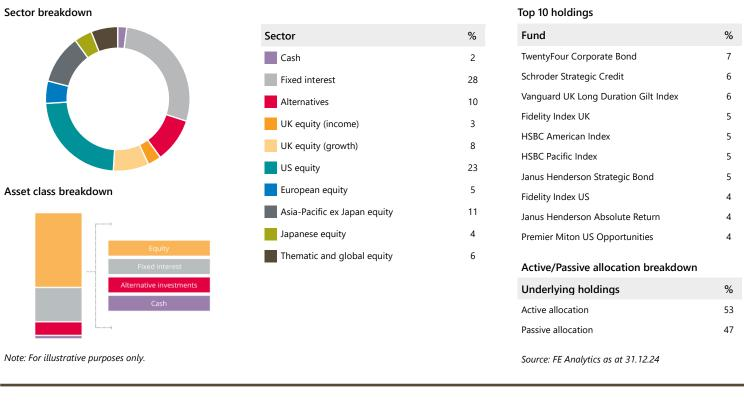
\*Performance from inception (15.06.15) to 01.08.18 is simulated past performance based on back-tested data (represented by the orange dashed line).

Source: Bordier UK & FE Analytics as at 31.12.24.

Bordier UK returns net of 0.30% AMC. VAT applied to AMC from inception until 31.08.21. Latest ARC PCI data is provisional. Past performance is not a guide to future results. See full risk warning overleaf.


# bordier | <sup>1844</sup>

## Asset allocation



# Third-party platform availability

We work with the following platforms:



23 King Street | St James's | London SW1Y 6QY

industry awards since 2014

# Important information

The value of an investment and any income from it may fall as well as rise, may be affected by exchange rate fluctuations and you may not get back the amount you originally invested. The information in this factsheet does not constitute an offer of, or an invitation to buy or sell any security. Levels and bases of tax can change. The securities detailed in this factsheet may not be suitable for all investors. The model portfolio is applied to client accounts by the platform provider but it may take some time for the client accounts to mirror the model. Please note that the calculated OCF from FE Analytics may vary from that stated by your chosen platform provider. Bordier & Cie (UK) PLC recommends that you seek the advice of your financial adviser.

Issued by Bordier & Cie (UK) PLC, 23 King Street, St James's, London SW1Y 6QY. Authorised and regulated by the Financial Conduct Authority. Incorporated in England No. 1583393, registered office as above.