November 2024

Strategy details

Inception	1 October 2020			
Min. initial investment (direct)	£20,000			
Min. initial investment (platform) £1,000				
Rebalancing strategy (min.)	Quarterly			
Currency	£ GBP			

Charges

Annual management charge (direct)0.75%Annual management charge (platform)*0.30%Ongoing charges figure0.39%

*Not including platform fees.

Investment objective

To assist investors in drawdown, looking to preserve their capital in real (inflation-adjusted) terms over the medium to longer term but who feel comfortable with some moderate fluctuation in values.

Risk profile

The strategy is managed in accordance with Dynamic Planner risk profile 5 and is part of their RMD offering. The strategy's expected annual VaR is targeted to stay within the assigned Dynamic Planner risk profile's boundaries. The strategy is categorised as a Bordier Decumulation Risk Profile 2.



About the RTD Service

The service consists of three actively managed investment strategies that are designed for investors in drawdown. The service puts capital preservation first and seeks to minimise the risk of eroding capital in falling markets whilst a fixed regular income is being taken.

Each investment strategy has a different level of risk and expected return, with each targeted to a particular Dynamic Planner Risk Managed Decumulation ('RMD') risk profile (4-6). Each investment strategy is checked by Dynamic Planner on a monthly basis to ensure that it stays within the expected annual Value at Risk ('VaR') boundaries assigned to the corresponding Dynamic Planner risk profile.

Investment update

Why decumulation?

Investors drawing on their portfolio for a regular monthly income are in danger of negatively impacting the total return available to them based on the timing of their withdrawals. Known as sequencing risk, this can have a significant impact on an investor who depends on the income and is no longer contributing new capital that could offset losses.

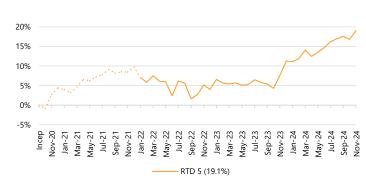
bordier | ¹⁸⁴⁴

Within a dedicated decumulation strategy, volatility is micro-managed to smooth out monthly performance and mitigate risk. By doing so, investors will experience less frequent volatility spikes, decreasing the speed at which the value of their portfolio shrinks.

Political events took centre stage over November with the Republican victory in the US election having a significant impact on markets. The US equity market was buoyant, driven by the expectation of tax cuts, deregulation, increased government spending and protectionist policies. In contrast, markets connected to regions such as Asia and Latin America struggled. Eurozone markets were broadly flat, while the UK market rose. Weak economic data in the eurozone supports further significant policy loosening from the European Central Bank while rate cut expectations in the US continue to moderate as the economy recovers and inflation forecasts tick up. A backdrop of generally resilient global economic growth, moderating global inflation and reductions in interest rates should continue to be supportive for a wide range of asset classes. As such, no changes were made over the month and the strategy remains at the upper end of its corresponding Dynamic Planner risk profile. However, we are currently reviewing the likely headwinds and tailwinds of a second Trump presidency – US equities exposed to the domestic economy look set to be relative beneficiaries, whilst sectors such as renewable energy could face headwinds. Smaller US companies seem well placed to benefit and moves are afoot to increase exposure at the expense of sustainable/ renewable energy and environmental exposure held within our thematic allocation.

Performance

Inception performance



Cumulative performance

RTD 5

	1yr	3yr [*]	5yr [*]	10yr*
RTD 5	10.6%	9.8%	-	-
Discrete performance				
	YTD 20	23 2022*	2021* 20	2019*

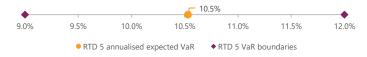
7.0% 7.0% -5.2% 5.1% 4.4%

Annualised performance

	1yr	3yr [*]	5yr [*]	10yr*
RTD 5	10.6%	3.2%	-	-

Annualised expected loss (Value at Risk)

Value at Risk ('VaR') measures the expected maximum loss of a strategy, given usual market conditions, over a specific time period and at a particular confidence level.



Annualised expected VaR (rounded to 1 d.p.) based on latest Dynamic Planner assumptions. Bordier UK asset allocation as at 30.11.24. Dynamic Planner calculates the strategy's VaR monthly using a 95% confidence level.

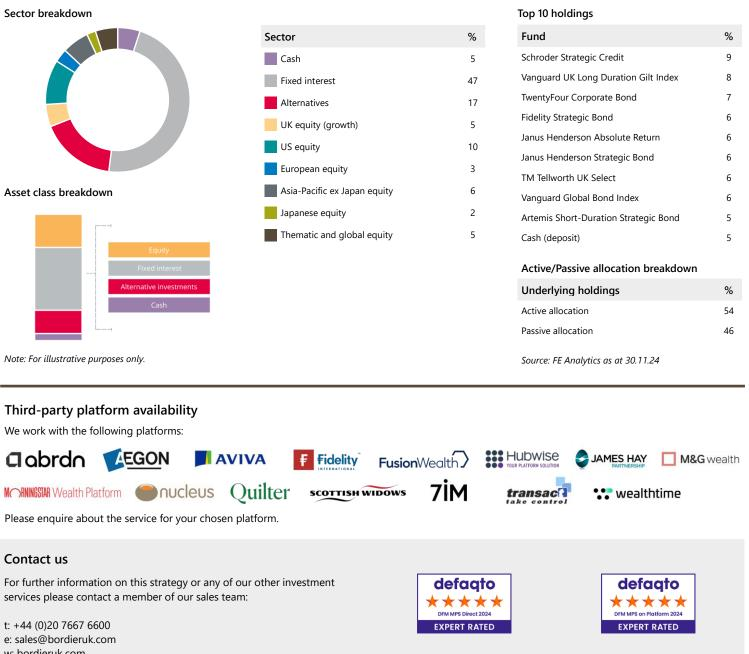
*Performance from inception (01.10.20) to 31.01.22 is simulated past performance based on back-tested data (represented by the orange dashed line).

Source: Bordier UK & FE Analytics as at 30.11.24.

Bordier UK returns net of 0.30% AMC. VAT applied to AMC from inception until 31.08.21. Past performance is not a guide to future results. See full risk warning overleaf.

bordier | ¹⁸⁴⁴

Asset allocation



w: bordieruk.com

Bordier & Cie (UK) PLC | Specialist Investment Manager 23 King Street | St James's | London SW1Y 6QY

Corporate winner or shortlisted for over 100 prestigious industry awards since 2014

VealthBriefing EUROPEAN

AWARDS **2024**

Bordier UK

Important information

The value of an investment and any income from it may fall as well as rise, may be affected by exchange rate fluctuations and you may not get back the amount you originally invested. The information in this factsheet does not constitute an offer of, or an invitation to buy or sell any security. Levels and bases of tax can change. The securities detailed in this factsheet may not be suitable for all investors. The model portfolio is applied to client accounts by the platform provider but it may take some time for the client accounts to mirror the model. Please note that the calculated OCF from FE Analytics may vary from that stated by your chosen platform provider. Bordier & Cie (UK) PLC recommends that you seek the advice of your financial adviser.

Issued by Bordier & Cie (UK) PLC, 23 King Street, St James's, London SW1Y 6QY. Authorised and regulated by the Financial Conduct Authority. Incorporated in England No. 1583393, registered office as above.

WealthBriefing EUROPEAN

AWARDS **2024**

Bordier UK