Managed Portfolio Service Adventurous

October 2024

Strategy details

Inception	2 July 2012
Min. initial investment	£20,000
Rebalancing strategy (min.)	Quarterly
Currency	£ GBP
Annual yield (current)	0.92%
Annualised volatility	10.63%
Annualized 2 menualstility data as	-+ 21 10 24

Annualised 3-year volatility data as at 31.10.24

Charges

Annual management charge	0.75%
Ongoing charges figure	0.75%

Investment objective

To build capital in real (inflation-adjusted) terms over the medium to longer term. Investors should expect a high correlation to stock market behaviour and rewards, and be entirely comfortable with substantial volatility and very limited protection in times of market weakness.

Risk profile

The strategy is managed with a maximum target of 100% equity market exposure and is categorised as a Bordier Risk Profile 5.



About the Managed Portfolio Service

Our Managed Portfolio Service ('MPS') has been awarded the maximum Defaqto 5 stars as a solution for advisers to manage client assets directly with Bordier UK. The service offers five actively managed investment strategies ranging from Defensive to Adventurous. Each strategy has a different level of risk and potential return, with risk categorised by equity market exposure that increases in increments of 20% for each strategy, and the ability to select an income option to benefit from regular income from the strategy as well as potential long-term capital growth.

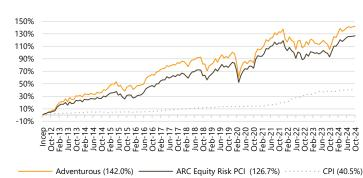
bordier | ¹⁸⁴⁴

Investment update

2024 has so far been a good year for equity markets however October proved to be a weaker month. Bond yields also rose materially in most key regions (meaning values fell) however some significant strengthening in the US dollar versus sterling mitigated some of the losses in overseas assets for sterling-based investors. Sentiment in the US was impacted by some slightly higher-than-expected inflation numbers which, together with some strong employment data, moderated expectations around likely interest rate cuts. Uncertainty surrounding the result and potential impact of the forthcoming election also weighed on investor sentiment. In Europe, the European Central Bank announced a third 25 basis point rate cut in response to further data pointing to an economic slowdown. This action was not, however, enough to prevent European markets falling around 2% in sterling terms. The UK market also fell, albeit the positive effect of a strengthening US dollar on companies with significant dollar-based earnings provided some support. Emerging markets retreated following September's gains, with the strength in the US dollar weighing heavily on the region. Japan was the one bright spot, posting a positive return in local currency terms and demonstrating how allocating to the region can provide valuable diversification benefits due to its relatively low correlation with other major markets and differing macroeconomic and corporate backdrop versus other regions. Fluctuating rate expectations have caused some market volatility in recent weeks however the strategy's base case remains for a 'soft' landing, with inflationary pressures remaining under control and positive global economic growth intact. Further reductions in interest rates are expected across the developed world and the outlook (and forecasts) for corporate earnings looks encouraging moving into 2025. This backdrop should be supportive for equity markets and we retain a positive view given valuations in most sectors and regions do not look overly demanding. Therefore, no changes were made over the month as the strategy remains at the top end of its allowable equity range.

Performance

Inception performance



Cumulative performance

	1yr	3yr	5yr	10yr
Adventurous (98% eq.)	18.2%	3.8%	26.4%	78.4%
ARC Equity Risk PCI (70-110% eq.)	17.5%	5.2%	28.7%	79.1%
CPI	1.7%	18.1%	23.9%	33.7%

Annualised performance

	1yr	3yr	5yr	10yr
Adventurous (98% eq.)	18.2%	1.3%	4.8%	6.0%
ARC Equity Risk PCI (70-110% eq.)	17.5%	1.7%	5.2%	6.0%
CPI	1.7%	5.7%	4.4%	2.9%

Discrete performance

	YTD	2023	2022	2021	2020	2019
Adventurous (98% eq.)	7.2%	6.2%	-10.5%	15.4%	2.6%	17.5%
ARC Equity Risk PCI (70-110% eq.)	7.9%	8.3%	-11.4%	12.3%	5.8%	18.0%
СРІ	1.5%	3.9%	10.5%	5.4%	0.7%	1.3%

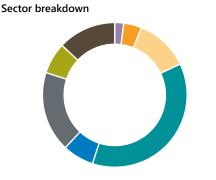
Source: Bordier UK & FE Analytics as at 31.10.24.

Bordier UK returns net of 0.75% AMC. VAT applied to AMC from inception (02.07.12) until 31.08.21. Latest ARC PCI data is provisional. Past performance is not a guide to future results. See full risk warning overleaf.

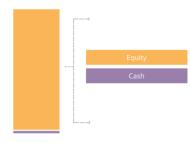
Managed Portfolio Service Adventurous

bordier |¹⁸⁴⁴

Asset allocation



Asset class breakdown



Sector	%
Cash	2
UK equity (income)	4
UK equity (growth)	12
US equity	37
European equity	7
Asia-Pacific ex Japan equity	18
Japanese equity	7
Thematic and global equity	13

Top 10 holdings

Fund	%
Fidelity American Growth	8
Premier Miton US Opportunities	8
Arbrook American Equities	7
Vanguard Japan Stock Index	7
Artemis US Select	6
JOHCM UK Growth	6
Ninety One UK Alpha	6
Schroder ISF Asian Total Return	6
Jupiter European	5
M&G North American Dividend	5

Note: For illustrative purposes only.

Source: FE Analytics as at 31.10.24

Contact us

For further information on this strategy or any of our other investment services please contact a member of our sales team:

t: +44 (0)20 7667 6600 e: sales@bordieruk.com w: bordieruk.com

Bordier & Cie (UK) PLC | Specialist Investment Manager 23 King Street | St James's | London SW1Y 6QY



Corporate winner or shortlisted for over 100 prestigious industry awards since 2014

Important information

The value of an investment and any income from it may fall as well as rise, may be affected by exchange rate fluctuations and you may not get back the amount you originally invested. The information in this factsheet does not constitute an offer of, or an invitation to buy or sell any security. Levels and bases of tax can change. The securities detailed in this factsheet may not be suitable for all investors. The model portfolio is applied to client accounts by the platform provider but it may take some time for the client accounts to mirror the model. Bordier & Cie (UK) PLC recommends that you seek the advice of your financial adviser.

Issued by Bordier & Cie (UK) PLC, 23 King Street, St James's, London SW1Y 6QY. Authorised and regulated by the Financial Conduct Authority. Incorporated in England No. 1583393, registered office as above.